



We are creating a new energy on the planet. More inclusive. More shared. Greener. Promoting renewable energy on a worldwide scale.

Using the power of wind, sun and water, to be all green by 2030. Accelerating decarbonization, to achieve carbon neutrality. Leading the way in sustainability indexes. It's in our hands. The only one who changes the world, is whoever can change himself, the one who finds the will, the knowledge and the action. Because this is our story: To always discover a new ambition.

EDP's journey on Sustainability started in the '90s. Since then, we are shaping the energy future

1990 | 2000

Wind generation kick-off

In 1993. Enernova is created. becoming a vehicle for renewables investment

2007

EDPR IPO

New remuneration policy indexed to the Group's performance in terms of its sustainability index (DJSI)

2010

1st place on **Dow Jones Sustainability** Index

2018

1st Green Bond Issuance

August 2022

1st Sustainabilitylinked loan issuance



We are leading the energy transition to create supperior value

Part of DJSI for 15 years in a row, being #1 or #2 among utilitities for 13 of the 15 years

Recognized for the 11th consecutive year as the Most Ethical Company by Ethisphere Institute

€8.8 Bn Green Bonds Issued. representing 38% of our capital structure

-49% Scope 1&2 Emissions in 9M22 vs. 2015

+€190M Social Investment since 2015

+4% of women / total employees in 9M22 vs. 2015









2003 | 2005

Joined Global Compact

Member of World Business Council for Sustainable Development, Eurelectric and **Business Council for** Sustainable Development

EDP Foundation is created



2006

Renewables as the key driver of our strategy

Two-tier model of governance



2008

1st inclusion in Dow Jones Sustainability Index World and Europe



2015

70% RFS Generation

Commitment to 9 out of 15 SDGs of the UN Agenda 2030.



2021

EDP aims to become all green by 2030, coal-free by 2025

ESG excellence and attractive returns as one of 3 pillars of our decision-making processes.

Indexation of CAE remuneration to cover short and long-term incentives with ESG commitments

We have started our journey in Renewables over 2 decades ago and are committed to continue to lead the Energy Transition

edp

Leading the energy transition to create superior value

Changing Tomorrow

Now:

By 2025

€24 Bn

CAPEX in energy transition

4 GW/yr

renewables deployed

Double

solar+wind installed capacity

Coal free

By 2030

>50 gw

renewables additions

100%

renewables generation

100%

energy transition EBITDA

Carbon neutral

Our commitments

Accelerated and sustainable growth

Step-up green growth

Distinctive and resilient portfolio

Solid balance sheet

edp

Leading the energy transition to create superior value



Future-proof organization

Global, agile, and efficient

Talented and empowered people

Innovative and digitally driven



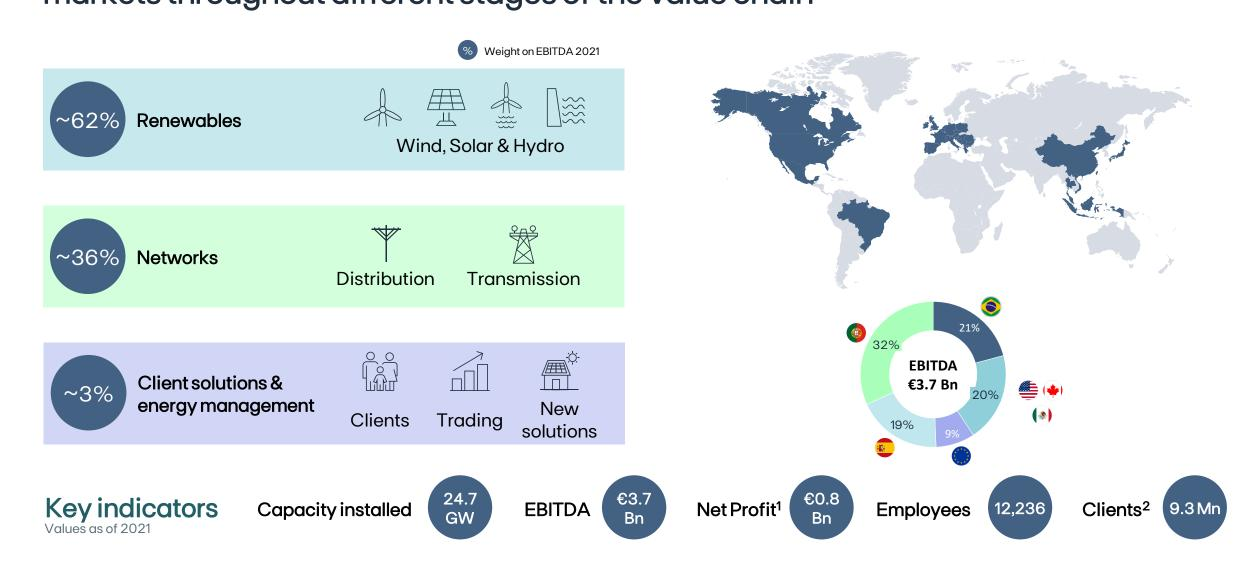
ESG excellence and attractive returns

ESG reference

Green leadership positioning
Strong return visibility

EDP Today – a global company, leader in the energy sector, present in 29 markets throughout different stages of the value chain





I. Recurring | 2. Energy and services clients

We will continue to pursue growth aligned with the UN 2030 agenda for Sustainable Development...



Core commitments



100% of renewables generation by 2030



Coal-free by 2025
Carbon Neutral by 2030

Additional Commitments

Build more developed and sustainable cities and communities, leaving no one behind

Ensure sustainable use of ecosystems

Ensure sustainable consumption & production

Create an inclusive, diverse and safe workplace



€3.4 Bn
investment in grid
development,
digitalization,
capacity&
resilience by
2025



180,000 customers with electric mobility services by 2025



€20M investment in electricity access until between 2021 and 2025




No Net Loss on biodiversity until 2030



85% operational waste reduction by 2025




35% woman by 2030



Achieving **Zero** fatal accidents

ESG Linked compensation







Environment











Renewables Growth Networks expansion & Efficiency

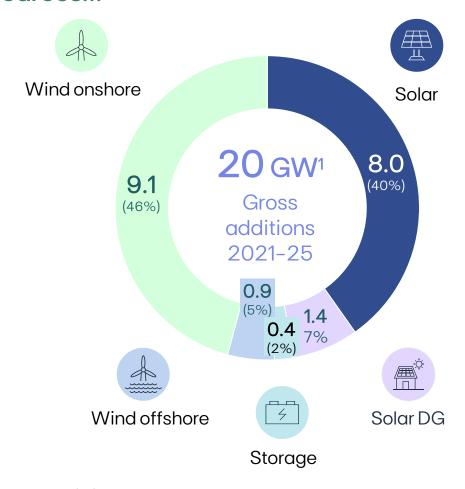
Coal phaseout

Circular Economy Biodiversity


We plan to add 20GW, with a major focus on wind and solar, fully aligned with the Energy Transition



Investing in multiple renewable energy sources...



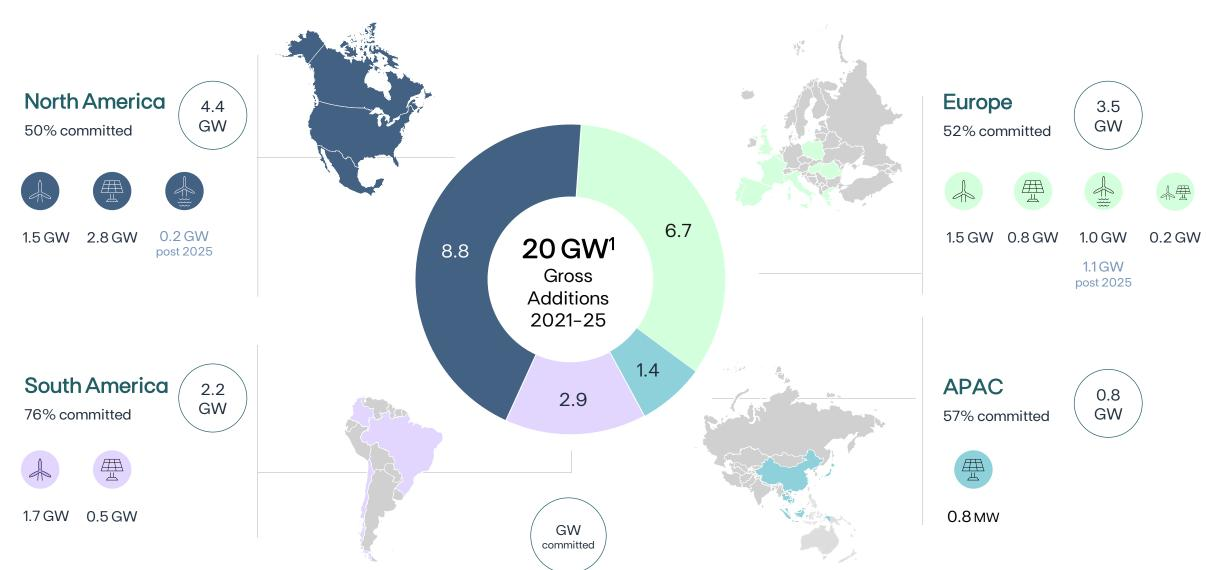
... and focusing our growth in low-risk geographies



- Countries with installed capacity and/or capacity already secured Note: EBITDA MW + Equity MW

55% of our 20 GW target for capacity additions is already committed, evenly split per geography





Our eager to shape the energy future lead us to develop new technologies & business models, ensuring long-term competitiveness & innovation



Opportunity

Pioneers in developing floating offshore

Floating solar as technologic evolution

Hybridization projects to unlock additional value

Decarbonization and flexibility

Execution

25 MW

Operational in Portugal

12,000

PV panels in Alqueva Reservoir (pilot)

92 MW

First projects in Spain

Pilot Projects

Portugal, Romania, Brazil

Potential markets to grow in

70 MW

Secured in auction, with hybridisation potential

Projects

Under analysis in Portugal

Business Units

Setting up dedicated teams

€233m Digital Investment in 2021



Investment in Electricity Networks will be crucial to ensure quality, safety and efficiency, while enabling the energy transition

Portugal

Brazil

Backbone of the energy transition...



Ageing infrastructure in need of renewal



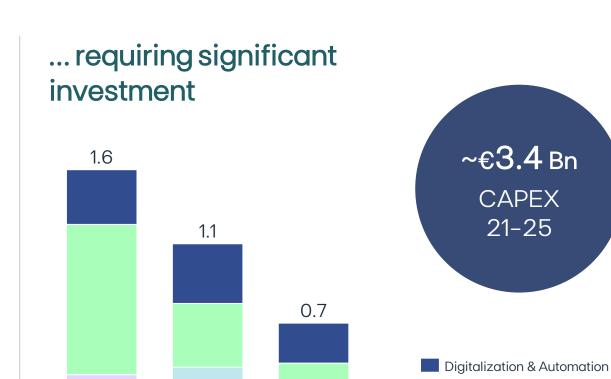
Increasing service levels and resilience



Increasing generation connected to distribution



Digitalization and automation



Spain

Replacement & Quality of service improvement

Grid improvement & Resilience

Expansion

We are committed to become coal-free globally by 2025 and to reach 100% generation from renewables by 2030



Thermal Generation Phase-out Plan



We aim to ensure a Just Transition in the process of becoming coal-free by 2025; This path started in 2021, with Sines coal plant shut-down





Sines coal plant



Largest coal power plant in Portugal



1,256 MW



1985-2021



Converted into a Green Hydrogen Hub with 100 MW Production Facility

...assuring a Just Transition through

FAS - Futuro Ativo Sines (Active Future Sines)

Kick-off for an aggregate plan for the remaining plants

FAS – Futuro Ativo Sines 😭



Best practice for Just Transition from coal to RES by the World **Economic Forum**



Take Responsibility for own workers



Academic study on future jobs needed in partnership with local university and IST








Reskilling

2 classes on photovoltaic systems 32 students 18 months training





Creation of small businesses

9 businesses 40 candidates in partnership with local incubator - NAU





Social Support

Creation of Social Support Office Sponsorship of local social work NGOs, with 11 social projects being supported



Transition plans for the remaining carbon power plants are being developed around 4 priorities, with several projects underway







Social support programs

- Stakeholder involvement programs underway at all transition sites (License to operate)
- **Transition agreements signed** and underway in Soto, Puente Nuevo and Los Barrios
- Local involvement plan for Los Barrios under implementation (solar communities, EV chargers, training for SMEs); plans for other sites being prepared
- Sines' stakeholder engagement plan Futuro Ativo Sines featured in the WEF Coal to Renewables Toolkit



Storage/Generation

- Engineering Studies for Aboño2 conversion to natural gas (+blast furnace gas) underway
- Preparing just transition injection capacity tenders in Puente Nuevo and Los Barrios
- Evaluating several storage technologies for Soto (Liquid Air, molten salts, sodium)
- 0,25 MW redox storage demonstration project applied to Spain's PERTE
- Preparing manifestation of interest for Spain's Just Transition Fund



Green H2

- Aboño and Los Barrios H2 projects awarded IPCEI status(1)
- Aboño 100 MW H2 applied to EU's Innovation Fund(1)
- (smaller) First and second stages of **H2 projects** in Aboño, Soto and los Barrios applied to Spain's PERTE⁽²⁾
- Preparing manifestation of interest for Spain's Just Transition Fund

Together with Sines' GreenH2Atlantic

PERTE H2 small projects round (Pioneros): 20 MW in Aboño, 5 MW in Soto, 5 MW in Los Barrios; PERTE H2 "supply chain" round: 30 MW in Aboño, 5 MW in Soto, 20 MW in Los Barrios

Aiming for 1.5 GW by 2030, EDP has H2 projects under development across multiple geographies, with several supporting the transition of its thermal assets



Hydrogen with a key role in promoting the decarbonization of hard-to abate sectors...

- Industrial feedstock for refineries and chemicals
- **Industry energy use** for the production of steel, cement, glass, others
- Transport fuels for long range and high-power applications, aviation and shipping

Types of projects under development

Thermal assets Up to 100+MW

- > Leverage on existing infrastructures and locations to develop large scale hubs
- > Demonstrate cost savings from scale-up

Existing and new **RES** assets 20-100 MW

- Address potential issues of RES assets (low remuneration, grid constraints, permitting, others)
- > Leverage on sharing of infrastructure to reduce costs

Industrial or mobility consumers 1-40 MW

- > Establish small scale electrolysis units, dimensioned to individual offtakers or small hubs
- > Reduced risk and enable greater knowledge creation from H2 integration in industrial activities

R&D ~1 MW

- > Assess innovative technologies, capturing funds for projects
- > Accelerate technology development

Examples of H2 projects in EDP's thermal assets



Sines, Alentejo (PT)

- Project for 100 MW was selected for public funding (30 M€) by the European Commission
- Expected COD by 2025



Aboño, Asturias (ES)

- Project for 100 MW included in IPCEI Hy2Use
- Expected COD by 2025



Los Barrios, Cádiz (ES)

- Project for 100 MW included in IPCEI Hy2Use
- Expected COD by 2025



Ribatejo, Lisboa (PT)

- Pilot project of 1.45 MW in construction, with public support by the European Commission
- Expected COD by 1H2023



Pecém, Ceará (BR)

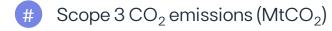
- Pilot project of 1.25 MW in construction, connected to 3 MW solar park
- Expected COD by December 2022

We are ramping up our efforts to reduce carbon emissions and become carbon neutral by 2030

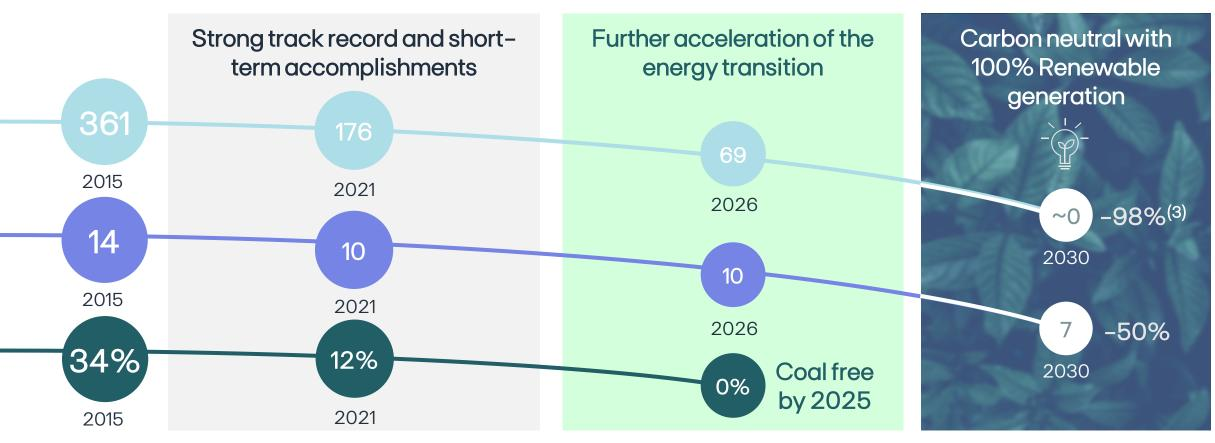


Specific CO₂ emissions (gCO₂/kWh)⁽¹⁾

% of Coal of total generation







A greener future must follow a circular economy approach, from assets design to dismantling, maximizing components recovery



Accelerate Circular Economy

2025 Targets

Reduce total waste by 85%1

Waste recovery from dismantlement of wind farms by >80%

Reduce Freshwater consumption by 78%¹

90% of total waste recovered by 2030



EDP is fostering circular economy throughout the assets' life stages



Blade Recyclability being studied with pilot projects under scoping (e.g., Blue Canyon II) concluded in 2021, which had a total waste recovery rate of 97%²



Alqueva floating solar to include floaters that mix cork with recycled polymers. In partnership with Corticeira Amorim and Isigenere.



Creation of a battery from used car modules, making it possible to produce batteries at a lower cost while also reducing waste.

We systematize and optimize best management practices to mitigate impacts on biodiversity



No new assets in UNESCO's World Heritage **Natural Sites**

No Net Loss

Active role in education



- Monitor collisions of birds and bats and resulting effects
- Limit accesses that disturb sensitive species and habitats
- · Mitigate environmental impacts in all phases of wind projects



- Restoring and protecting affected habitats
- Improving near-by and far-proximity habitats
- Ensure artificial spawning, recovery of water lines and fish ladders



- Insulation of overhead lines to prevent electrocution
- Maintenance and control of safety distance between lines and the forest to avoid wildfires
- Education and appeal to identify high fire risk situations









Social



Safe and Diverse Workplace




Sustainable Value Chain



Local Communities, Just Transition¹ and access to energy

Maintaining the commitment to provide a diverse, fair and inclusive Workplace...













Nationalities

Gender

Disabilities

9M22

Employees 9M22

58 **Nationalities**

3% Working outside of origin countries

27% Women among total employees

28% Women among management

1.4% Among total employees

2025 Target

5% Working outside of origin countries

30%

Women among total employees

30%

Women among management

2% Among total employees

Initiatives





WOMEN'S EMPOWERMENT PRINCIPLES

Established by UN Women and the UN Global Compact Office



...While also committed to provide a safe workplace



Establishing a strong and present safety culture



EBD Sponsorship

Visible commitment to the program

Transversal

Across all geographies and business units

Motivational

Inspire EDP employees and contractors

#Playitsafe Safety program





Preventing accidents by ensuring awareness of the activities' risks



Reporting unsafe situations



Developing preventive strategies to guarantee our safety and that of those around us

EDP ensures full respect for Human and Labor Rights in its operations and by all its direct suppliers




Assuring Tier 1, direct suppliers

Global Procurement Unit ensures the integrated coordination of registration, selection, qualification, ESG assessments and supplier risk analysis

Sustainability criteria aligned with EDP's sustainability strategy ESG Due diligence of suppliers, including Ban on products linked to forced labour.

Continuous engagement with suppliers to reduce carbon emissions and innovate for circular economy





Tackling Tier n, indirect suppliers

Working at sectoral level to develop a traceability and audit standard for the renewable value chain:

SEIA - Traceability Protocol

SPE – Solar Stewardship Initiative

GASE – Chairing the global alliance

workstream

Engaging direct suppliers to extend ESG criteria along the value chain, including specific contractual clauses, documentation and audits.

Extending
the same
criteria to
indirect
suppliers

We stand for social accountability throughout the energy transition



Through inclusive and responsible initiatives...



Building foundations for RES investment in Africa

- Partly through A2E fund to combat energy poverty
- Part of €20m investment in access to electrification between 2021-2025



Promoting the quality of life of socially disadvantaged people

Integration of communities at risk of social exclusion



Bringing communities together, sharing energy

Support underprivileged families and communities through selfconsumption

...we nurture symbiotic relationships with local communities¹



262

Beneficiary **Entities**



~2k

FDP Volunteers

€16.5м

Voluntary investment

+ Close

Support the most disadvantaged local groups

- 26 Projects
- €1.5M investments in social inclusion







Governance



Governance Model

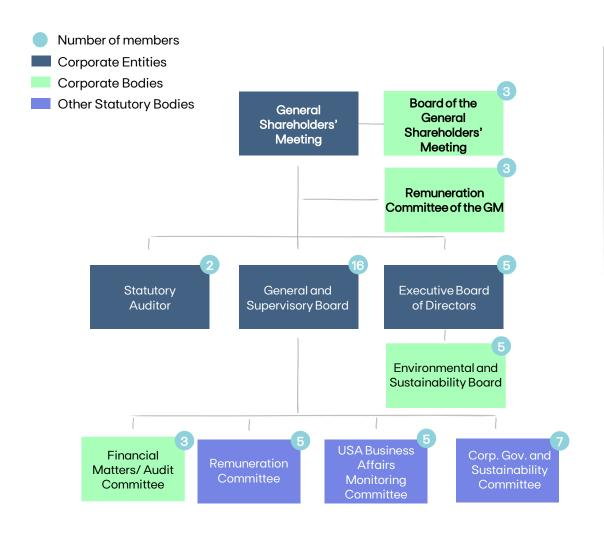


Diverse and independent



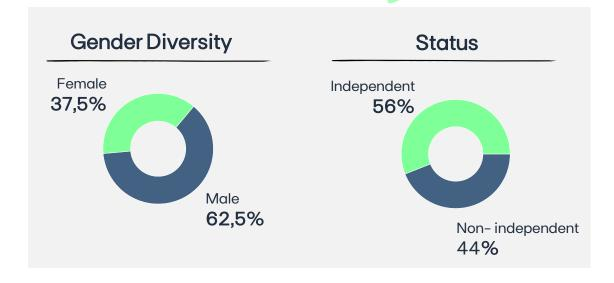
Elevated code of conduct

Dual Model of Corporate Governance, ensuring separation of functions and specialization of supervision



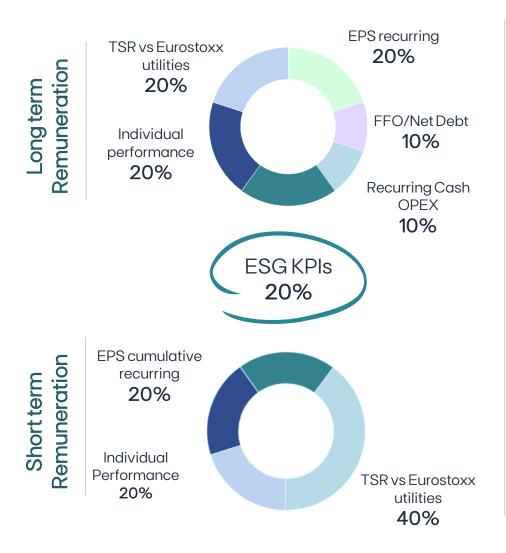
Dual model

- Since 2006, EDP adopted a dual corporate governance model:
 - the Executive Board of Directors (EBD)
 - the General and Supervisory Board (GSB)



Management targets are fully aligned with shareholder interests and ESG performance






Short-Term ESG KPIs

- Dow Jones Sustainability Index Results
- Performance in employees' yearly climate study
- Performance in customer satisfaction index

Long-Term ESG KPIs

- Increase of share of Renewable Energy Production
- CO₂ Emissions reduction
- Bloomberg Gender Diversity Performance

To see more details please check <u>Proposal 9</u>.







General Remarks



ESG Performance and Reporting



Green Financing



ESG Alignment

We measure our ESG performance against ambitious targets



	Indicator	Unit	9M22	9M21	$\Delta\%$	Target 2025	Target 2030	
Environment	Revenues aligned with EU taxonomy	%	47%	66%	-19p.p.	70%	>80%	
	Scope 1 & 2 Emissions Intensity	gCO ₂ /kWh	182	167	9%	~100	0	\circ
	Renewables Generation	%	70%	76%	-5p.p.	85%	100%	\circ
	Coal Installed Capacity	%	10%	8%	+2p.p.	0	0	0
	Total Waste	kt	295	242	22%	118	30	
	Employee Engagement (top tier company) 1		×	✓		✓	✓	
	Female Overall	%	27.0%	26.4%	+1p.p.	30%	35%	
Social	Accident Frequency Rate ²	Fr	1.72	1.81	-5%	1.55	<1	
	Female on Leadership	%	27.9%	26.0%	+2p.p.	30%	35%	
	ESG & equity linked compensation for Top Management ³		/	/		✓	/	
	Cybersecurity	bitsight rating	810	810	0%	Keep adv	ranced ⁴	
Governance	Top quartile in ESG rating Performance ⁵			/		/	/	

O Sustainable Finance Disclosure Regulation (SFDR) Indicator

^{1.} Above the high performing norm, including results of surveys done to more than 875,000 employees in 50 high performing organizations and is based on company financial performance and engagement and enablement scores. 2. Number of accidents at work with absence/fatalities, per million hours worked (including employees and contractors); 3. Applicable to Board of Directors and top management; 4. >= 740; 5. Includes DJSI, FTSE4Good, MSCI and Sustainalytics.

Our ESG excellence has been consistently recognized by top-tier institutions open



Entity

Dow Jones Sustainability Indices

Powered by the S&P Global CSA













those risks relative to peers.

Briefing	Scale (high to low)	Score	Ranking
Selects the most relevant criteria in each ESG dimension based on their weight in the assessment and their current or expected significance for the industry.	100 to 0	91	#1 Vs. global integrated utilities
ESG aspects are considered along with the exposure to risk associated with the sector and the geographic location of business operation .	0 to 5	4.5	Top 5%
Selects the highest-ranking companies from their sector supporting the transition to a low-carbon economy and reducing climate impact.	100 to 0	72	#3 Vs. global integrated utilities
Evaluates ESG risks, opportunities and impact along the entire corporate value chain. Indicators are influenced by several factors such as international norms and conventions, social debate, regulatory changes and technological progress.	D- to A+	B+	n/a
Scores the ESG performance, from negligible to severe risk. The rating is comprised of 3 blocks: corporate governance, MEIs, and idiosyncratic issues	0 to 100	19.4 (low risk)	n/a
Evaluates information disclosure, management of environmental risks and best sustainability practices.	A to D-	A- climate change A- water security	n/a
Measures a company's management of ESG risks and opportunities, identifying industry	AAA to	AAA Rating	Top 9%
leaders and laggards and how well they manage	CCC		







EDP's capital structure will increasingly reflect its commitment to sustainability



Sustainable financing driven by green bonds and sustainability-linked instruments



~€8.8Bn green bonds and hybrids already placed since 2018, aligned with our Sustainability Strategy



1st Sustainability Linked-Loan issued in August 2022 amounting to € 3.65 Bn and including 2 ESG KPIs: reduction of scope 1 and 2 GHG emissions and increase in the percentage of installed capacity from renewable sources within EDP Group.



Continued investment in Renewables and sustainable activities

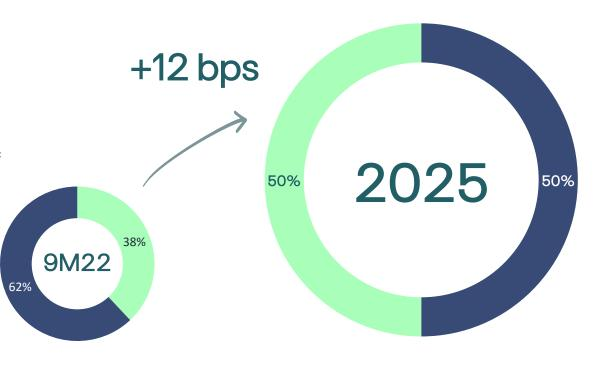


Leveraging on growing investor base and strong appetite with no capital restrictions



Capture more competitive cost of green / sustainable funding (5-10 Bps)

Share of sustainable funding



Sustainable finance will be driven by green bonds, together with sustainability-linked instruments

We will continue to proactively promote the adoption of the most recognized reporting standards



Our reporting is aligned with several disclosure standards¹

GRI Standard

Since 2003

SDGs

Since 2015

NFRD

Since 2017

TCFD

Since 2018

SASB

Since 2019

EU Taxonomy



Since 2019







EDP is involved on different task forces² on Sustainable Finance

Supporting the developments of the Sustainable Finance

Towards ESG Comparable data...



WG Sustainable Finance Policy Project



CFO Taskforce for the SDGs



WG Social sustainability on Sustainable finance





We have a unique positioning to seize ESG opportunities across several dimensions





renewables generation

Carbon neutral



ESG aligned

Equity

Social

Social Investments¹

Innovation and

Digitalization²

2030



Green Bonds



Top Quartile ESG rating performance³

Aligned with **ESG** criteria

Long-term incentive plan

